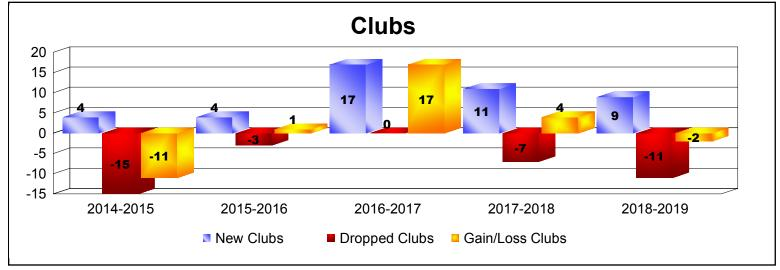
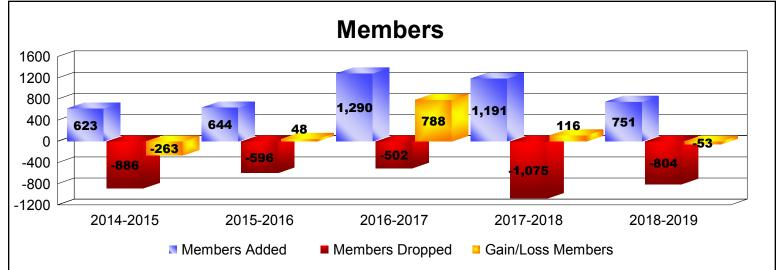
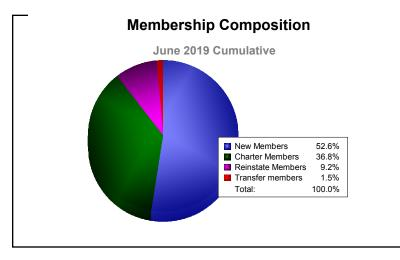
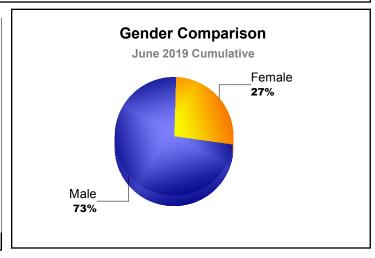
District 321C1 As of June 2019 Cumulative

Year	New Clubs	Dropped Clubs	Gain/ Loss Clubs	New Members	Charter Members	Reinstate Members	Transfer Members	Total Member Added	Total Members Dropped	Gain/ Loss Members
2014-2015	4	-15	-11	367	138	109	9	623	-886	-263
2015-2016	4	-3	1	358	172	67	47	644	-596	48
2016-2017	17	0	17	855	357	20	58	1290	-502	788
2017-2018	11	-7	4	716	377	68	30	1191	-1075	116
2018-2019	9	-11	-2	395	276	69	11	751	-804	-53
Average	9	-7	2	538	264	67	31	900	-773	127









MBR0065 Page 1 of 1 10/3/2019 3:08:51PM